Discussion Papers in Economics

Micro-finance Competition: Motivated Micro-lenders, Double-dipping and Default

Prabal Ray Chowdhury

Brishti Guha

January 2012

Discussion Paper 12-01



Indian Statistical Institute, Delhi Planning Unit 7, S. J. S. Sansanwal Marg, New Delhi 110016, India

Micro-finance Competition: Motivated Micro-lenders, Double-dipping and Default

Brishti Guha^{*} (Singapore Management University), Prabal Roy Chowdhury (Indian Statistical Institute).

January, 2012

Abstract

We develop a tractable model of competition among motivated MFIs. We find that equilibria may or may not involve double-dipping (and consequently default), with there being double-dipping whenever the MFIs are very profit-oriented. Moreover, in an equilibrium with double-dipping, borrowers who double-dip are actually worse off compared to those who do not. Further, for intermediate levels of motivation, there can be multiple equilibria, with a doubledipping equilibrium co-existing with a no default equilibrium. Interestingly, an increase in MFI competition can lower efficiency, as well as increase the extent of double-dipping and default. Further, the interest rates may go either way, with the interest rate likely to increase if the MFIs are very motivated.

Key-words: Micro-finance competition; motivated MFIs; double-dipping; default.

JEL Classification No.: C72, D40, D82, G21

*Department of Economics, Singapore Management University, 90 Stamford Road, Singapore 178903.

E-mail: bguha@smu.edu.sg. Phone: (65)68280289. Fax: (65)68280833.

1 Introduction

One of the salient features of the micro-finance movement is its rapid expansion. In India, for example, the average year-on-year increase in the portfolio of the Indian micro-finance sector over the period 2004-2009 was 107% (as compared to a 4% increase in commercial bank lending in 2008-09, see Parameshwar et al., 2009). Other countries also witnessed similar expansions.¹ With increased micro-finance penetration, there has been a concomitant increase in competition among micro-finance institutions, with many areas being served by multiple MFIs.

One of the central issues in this context, and the one we focus on in this paper, is that of 'double-dipping', i.e. borrowers taking loans from several MFIs, and the closely connected issue of borrower default. Several studies confirm the importance of double-dipping, and also find evidence to suggest that double-dipping may be be linked to the phenomenon of borrower default.

In the South Indian state of Karnataka, for example, there were 7.31 million micro-finance accounts by the end of 2009 (Srinivasan, 2009). Even assuming that all the poor were covered, this comes to 2.63 accounts per household.² In the Indian context, Srinivasan (2009) further argues that borrowers often use loans from one MFI to repay other MFIs.³ In the context of Bangladesh, the Wall Street Journal (27.11.2001) reports that "Surveys have estimated that 23% to 43% of families borrowing from micro-lenders in Tangail borrow from more than one."^{4,5} For Bangladesh, McIntosh and Wydick (2005) find that in spite of the fact that competitive pressures among microlenders reduced interest rates for some borrowers, 32% of the Grameen Bank's loan portfolio in Tangail was overdue by 2 years or more.

The effect of an increase in MFI competition, and the resultant double-dipping, is not very clearcut theoretically, especially in so far as the the efficiency and welfare implications are concerned. It is of course clear that such double-dipping can weaken borrower discipline and increase default (see Hoff and Stiglitz, 1997). Others have argued however that competition, by reducing interest rates,

¹Between 1997 and 2005, the estimated number of microfinance institutions (MFIs) worldwide grew from 618 to 3133 (Hermes and Lensink, 2007). Data from the MIX (Microfinance Information Exchange) indicates that the number of Indian MFIs reporting data shot up from 11 in 2000, to 144 in 2011. The corresponding numbers are 7 in 2000, and 73 in 2011 for Bangladesh, while those for Indonesia are 2 in 2000, and 60 in 2011. These figures admittedly do not cover non-reporting MFIs though.

²The number would be higher if one takes into account that the loans generally go to women, and that the very poor are typically not covered (Srinivasan, 2009). In fact such increased MFI competition is happening all across India, including the Northern and Eastern states, and not just in the Southern states (which traditionally lead in micro-finance development) (Srinivasan, 2009).

 $^{^{3}}$ A survey by the Grameen Koota staff covering 200 borrowers (including 105 defaulters), suggests that 25 per cent of these borrowers had taken loans from 6 or more MFIs. In another extreme example, one woman was found to have borrowed Rs. 4 million from different MFIs (Srinivasan, 2009).

⁴The same Wall Street Journal report claims that villagers in Tangail district could quote rates from as many as 7 competing microlenders from memory.

⁵McIntosh and Wydick (2005) provide evidence of increased MFI competition from Uganda and Kenya in East Africa, and Guatemala, El Salvador and Nicaragua in Central America.

may improve borrower welfare.⁶ As we shall argue later, this paper provides a partial reconciliation of these divergent viewpoints.

In this paper we seek to develop a tractable model of MFI competition that incorporates two facts, first, that money is fungible, thus allowing for double-dipping,⁷ and, second, that the MFIs are *motivated*, i.e. not only interested in their own profits, but also in the utility of the borrowers. That many NGOs (including MFIs) are motivated is well known in the literature. The United Nations Interagency Committee on Integrated Rural Development for Asia and the Pacific (1992) (henceforth UNICIRDAP) for example, defines NGOs as organizations with six key features: they are voluntary, non-profit, service and development oriented, autonomous, *highly motivated and committed*, and operate under some form of formal registration.⁸

Formally we adopt a variation of the Salop circular city model populated by borrowers, as well as motivated MFIs, where the distance between an MFI and a borrower captures the transactions cost incurred by the borrower in accessing a loan from the concerned MFI. We consider a framework with both moral hazard, as well as asymmetric information. With money being fungible, there is a moral hazard problem in case of multiple lending since the MFIs cannot ascertain whether, in addition to investing, which is efficient, the borrowers are also spending on consumption, which is not. The asymmetric information arises out of the fact that the MFIs are unaware of the transaction costs of borrowing facing the different borrowers, and hence cannot offer loan contracts which are tailored to the needs of the individual borrowers.

We show that the implications of an increase in MFI competition are quite nuanced, with regard to both efficiency, as well as borrower welfare. Consider equilibria with double-dipping (henceforth DDE). We find that an increase in MFI competition, while reducing the transactions cost of borrowing, which is efficiency enhancing, necessarily leads to an increase in default, both at the aggregate level, as well as in default per MFI. Interestingly, the increase in default in fact follows because of the first effect, i.e. a reduction in transactions costs. While a reduction in transactions costs makes all loans more attractive, double-dipping becomes relatively more so as multiple loans are involved. This increases double-dipping and, consequently default, and also leads to inefficiency since consumption increases.

⁶As an example of the former stance, consider the following quote: "with the development of active competition between MFIs there has been a deluge of loan funds available to borrowers which has fueled excessive borrowing....Finally it is believed that in consequence of over-borrowing, default rates have been climbing in some locations but these have not been disclosed because of ever-greening and multiple lending" (page 16, Malegam Committee Report, 2011). As an example of the second stance, consider the quote "to reduce interest rates charged by MFIs or improve the service provided to borrowers....Ultimately, this can only be done through greater competition both within the MFIs and without from other agencies operating in the microfinance sector." (page 32, Malegam Committee Report, 2011).

⁷It is acknowledged by policy makers that it is difficult for MFIs to assess their borrowers' total liabilities, i.e. whether they are borrowing from other sources or not (Srinivasan, 2009). Similarly, Janvry et al. (2011) also find, using Guatamelan data, that borrowers did not disclose past defaults or total liabilities to lenders on their own.

⁸See Besley and Ghatak (2005, 2006), and Ghatak and Mueller (2011) for studies on incentive provision to motivated agents.

Second, turning to the effect of increased competition on the interest rate, there are two opposing effects at play. First, because of increased competition, the rate of interest should be lower, as the business-stealing effect gets stronger with an increase in competition. Second, with increased competition leading to an increase in default (as argued earlier), there is an increase in the negative externality that borrowers exert on the MFIs, leading to an increase in the interest rate.⁹ Our analysis shows that that the second effect dominates when the MFIs are highly motivated. This follows since, with sufficiently motivated MFIs, the interest rate is going to be low to begin with, so that the MFIs will be just breaking even, and the business-stealing effect is kept in check by feasibility considerations. With an increase in competition, the second effect therefore comes into play. As argued earlier, with an increase in competition double-dipping increases, so that the MFIs are forced to increase their interest rates so as to break even.

Given the preceding results regarding the impact of increased MFI competition on interest rates, it is therefore intriguing that the empirical evidence also appears to be mixed. For example, Porteous (2006) and Fernando (2006) provide evidence of a decrease in MFI interest rates in response to increased MFI competition (over the 1990s in Bolivia in Porteus (2006), and over 2003-2006 in Cambodia for Fernando (2006)). On the other hand, there is scant evidence that interest rates fell in response to MFI competition for Bangladesh, or Uganda (Porteous, 2006).

Turning to the welfare implications, we find that the utility of the double-dipping borrowers necessarily increases. This is of interest given that there are several effects at play here. While the double-dipping borrowers gain because of a reduction in transactions costs, the interest rates may, as argued earlier, also go up (at least in some cases). With double-dipping borrowers necessarily defaulting however, all their verifiable income is taken up in loan repayments and any further variations in interest rates do not affect their payoff. Thus, for the double-dippers, the first effect dominates. The single-dipping borrowers however may be adversely affected in case competition leads to an increase in the rate of interest. In addition, some of them may be worse off because of the new loan configuration which may not suit their needs.

Thus our analysis provides a partial reconciliation of the two conflicting viewpoints on MFI competition. Given the plausible assumption that increased competition lowers transactions costs for borrowers, we however find that this apparently positive affect can have negative implications, in that there will be increased double-dipping, with resultant loss in efficiency. At the same time however, the utility of all double-dipping borrowers will increase. The impact on the utility of the single-dipping borrowers is, however, ambiguous.

We then briefly discuss some properties of a double-dipping equilibria, i.e. DDE. First, contrary to popular perceptions, we find that borrowers who double-dip are actually worse off compared to those who do not. This is because borrowers who double-dip do so as their transactions costs

 $^{^{9}}$ The negative externality exerted by agents in the presence of non-exclusive contracts has been examined in the literature, viz. Kahn and Mookherjee (1995, 1998). We relate the present paper to this literature in somewhat greater details later on.

are relatively large, so that their net utility, post-default, will be relatively small after taking the transaction costs into account, and even lower than that of those who take a single loan. Second, we demonstrate that a DDE exists whenever the MFIs are not too motivated. Intuitively, the MFIs are likely to charge higher interest rates when they are relatively more profit-oriented. This reduces the payoff from single-dipping, whereas that from double-dipping is not affected at all. This makes double-dipping relatively attractive, at least for those borrowers who are not too close to any one MFI.

Finally, we find that multiple equilibria, with both DDE and single-dipping equilibrium (in which no borrower double-dips, henceforth SDE), exist whenever the MFIs are neither too motivated, nor too profit-oriented, and, moreover, project productivity is relatively high. The feedback loop sustaining multiple equilibria can be traced to the fact that MFIs care both about their own profit - which is increasing in interest rates - and about borrower welfare - which is decreasing in interest rates. Consequently, while a high equilibrium interest rate can lead to high MFI utility, because of the profit effect, so can a low interest rate, because of the motivation effect. Thus, with the MFIs being not too motivated, one can sustain a double-dipping equilibrium with a relatively high interest rate, so that some borrowers double dip. At the same time, high project productivity and the fact that MFIs are not too profit-oriented can generate an SDE with a relatively low interest rate, so that borrowers have an incentive to borrow from a single source and repay.

1.1 Related Literature

We start with a brief review of the empirical literature on MFI competition, double-dipping, and default. McIntosh et al. (2005) find evidence for double-dipping using Ugandan data, showing that multiple lending increases and repayment worsens with an increase in the number of competing MFIs. Similarly, Vogelgesang (2003) finds multiple loan-taking to be an important trigger in borrower defaults in Bolivia and also to result in low borrower repayment. While 13% of the borrowers of the Bolivian microfinancier Caja Los Andes took loans from other sources in 1996, this proportion increased to 24% in 2000. Vogelgesang (2003) also finds that some clients had to pay high interest rates, which encouraged default. In the Bolivian context, Marconi and Mosley (2005) find that the rapid increase in microfinance competition in Bolivia played a role in worsening the microfinance loan portfolio, with over-indebtedness affecting 15-17% of the portfolio of leading MFIs.

Thus our theoretical results are consistent with the empirical evidence which seem to suggest, broadly speaking, that MFI competition may increase multiple lending, as well as default.¹⁰ Further, as discussed earlier, we find that the results in the present paper consistent with the fact

¹⁰While McIntosh et al. (2005) indicates that the Ugandan microfinance market was unsaturated prior to the rise in competition, in our framework all borrowers approach at least one MFI, though they may incur potentially heavy transaction costs in the process.

that an increase in MFI competition may, or may not lead to an increase in the rate of interest (Porteous, 2006, and Fernando, 2006).

We now briefly relate our paper to the small, though growing theoretical literature on MFI competition. As mentioned earlier, the issue of multiple lending is related to a broader literature on non-exclusive contracts, viz. Kahn and Mookherjee (1995, 1998), where the central theme is that such contracts impose an externality on the other agents. In the present paper, for example, we find that whenever multiple equilibria exist the interest rate is higher under a DDE. This follows since the fact that some of the borrowers default means that the MFIs will have to recoup their losses on the other borrowers, thus pushing up interest rates for all borrowers, which can be interpreted as an externality on these borrowers.

Further, the specific MFI context allows for more structure on the problem, generating some additional results of interest. For example, several of the results hinge on the fact that MFIs are motivated. For one, multiple equilibria cannot emerge unless the MFIs are relatively motivated. For another, the result that under a double-dipping equilibrium an increase in competition can lead to an increase in interest rates, also emerges only when the MFIs are motivated. These results will not arise therefore, in a model that deals with lenders in general, who are unlikely to be motivated.

The theoretical literature on MFI competition includes, among others, Hoff and Stiglitz (1987), Kranton and Swamy (1999), Tassel (2002), Navajas et al. (2003), McIntosh and Wydick (2005), and Janvry et al. (2011).¹¹

The papers closest to the present one are Navajas et al. (2003) and McIntosh and Wydick (2005, henceforth MW), with both papers analyzing the interaction between a client-maximizing incumbent MFI, and a profit-oriented entrant. MW show that increased competition can reduce the MFIs' ability to cross-subsidize, so that poorer borrowers may be screened out. A similar effect may arise in case increased MFI competition makes information sharing more difficult (in the presence of asymmetric information regarding discounting). Navajas et al. (2003) find that with increased competition, the profit-oriented MFI may use screening to siphon off the more productive borrowers, leaving the motivated MFI to supply the less productive borrowers, with negative implications for these borrowers. Janvry et al. (2011) examine the implications in case credit bureaus are set up.

The present paper however differs from both MW and Navajas et al. (2003) in several respects. First, borrower heterogeneity and the resultant possibility of cross-subsidization plays a critical role in both these papers. In the present framework however, type specific contracts with crosssubsidization are not possible. Second, while both MW and Navajas et al. (2003) allow for clientmaximization, they do not allow for motivated MFIs, with the borrowers' utility entering the objective function of the MFIs directly. It may perhaps be argued that depending on the context, either client-maximizing, or motivated MFIs, may be of interest. Next, unlike in MW, we generate

¹¹In the context of NGO competition, Aldashev and Verdier (2010) examine a model where the NGOs allocate their time between working on the project and fund-raising. They find that if the market size is fixed and there is free entry of NGOs, then the equilibrium number of NGOs can be larger or smaller than the socially optimal one.

multiple-lending in a static framework and do not introduce the possibility of repeat loans. Next, in MW, the negative effect of MFI competition in the presence of multiple lending is driven by the fact that such competition may worsen information sharing among the MFIs. In contrast, in our model it is driven by the fact that increased competition may reduce transaction costs, thus identifying a new channel through which the negative effect may operate. Finally, double-dipping is not the focus in either Navajas et al. (2003), or Janvry et al. (2011).

Hoff and Stiglitz (1987), Kranton and Swamy (1999) and Van Tassel (2002) also examine the issue of lender competition, though for lenders in general, rather than MFIs in particular. Both Hoff and Stiglitz (1997) and Kranton and Swamy (1999) argue that competition may have negative implications. While in Hoff and Stiglitz (1997) the result arises out of the fact that in a monopolistically competitive market, entry by new lenders leads to a loss of economies of scale (among other reasons), in Kranton and Swamy (1999) it stems from the fact that competitive lenders cannot afford to roll over loans as they are not assured of repeat relationships with the same borrowers. Van Tassel (2002) develops a model where the threat of future entry may provoke the incumbent lender to dilute the quality of information available to its competitors by charging a low interest rate.

In contrast to the preceding papers however, the present paper not only explicitly grapples with the issue of double-dipping but, moreover, allows for motivated MFIs. Also, while these papers also generate negative implications for MFI competition, the channels identified in these papers are different from those in the present paper.

The rest of the paper is organized as follows. The next section develops the basic framework. Sections 3 and 4, analyze SDE and DDE respectively. Section 5 analyzes the implications of an increase in MFI competition, while Section 6 concludes. Finally, some of the proofs have been collected together in the Appendix.

2 Framework

We frame the problem using a variation of the Salop circular city framework. The model is populated by borrowers of mass one, as well as several micro-finance institutions (MFIs). The borrowers are uniformly distributed over a circle of unit circumference, whereas the MFIs, n in number, are located symmetrically along the circumference of the circle. Let us denote these MFIs as M_1, M_2, \dots, M_n , and let these MFIs be located in the same order on the circle.

Every borrower has access to one productive project that requires a setup cost of 1, and yields a return of F. She can also spend 1 unit of money on consumption, when she obtains a utility of u. These two activities are however fundamentally different in that while production is efficient, consumption is not, so that F > c' > u, where c' is the opportunity cost of capital. The MFIs however can access capital at a subsidized gross interest of c < c'.¹² A borrower cannot undertake more than one productive project.¹³

The borrowers however have no money, or assets, so that in case they want to invest, or consume, they must borrow the required amount from some MFI. In case a borrower borrows one unit of capital from an MFI located at a distance of x_i from her, she also incurs a transportation cost of tx_i . While the notion of transportation cost is compatible with a purely physical interpretation of distance, one can interpret tx_i as a non-monetary transactions cost of borrowing for a borrower, which captures the fact that the loan product offered by the lender may not be exactly tailored to her needs. With this interpretation, an increase in the number of MFIs corresponds to an increase in product variety. For convenience, though, we use the term "distance" through most of the analysis.

We then impose a series of conditions so as to focus on the case of interest. We first assume that the productive project is efficient enough even after allowing for transportation costs, i.e. F > c + t/4. Note that this ensures that even when there are exactly two MFIs (i.e. n=2), it is efficient for all borrowers to take a loan for productive purposes (this is because doing so is efficient even for those borrowers who are located the farthest from an MFI, and consequently have the highest transaction costs of t/4). The project however is not too efficient relative to the cost of capital, in the sense that F/2 < c. This ensures that double-dipping will lead to default. Further, it also captures the ground reality that, for various reasons, productive projects may not be too plentiful in less developed countries. Finally we assume that the subsidy received by the MFIs is not too small, in the sense that $u > c.^{14}$

A1. F - t/4, u > c > F/2.

Our second assumption is made purely to reduce the number of cases under consideration. It states that the utility borrowers obtain from consumption should not be too small.¹⁵

A2. u > 2c - F/2.

The MFIs can observe whether the productive project is being undertaken or not. Whether the borrowers consume or not is, however, unobservable. This moral hazard problem has important

 $^{^{12}}$ As MFIs target the poor - incurring targeting costs - and typically offer small loans, their costs of operation are high relative to other lenders. This feature tends to increase the likelihood that MFIs are given subsidized access to credit by the government. This is one aspect of our model that makes it more suited to analyzing MFIs, as opposed to lenders in general (the other being allowing for lender motivation).

¹³This may, for example, happen if each project, in addition to a fixed capital requirement, also requires entrepreneurial labor, so that one individual cannot run two or more projects at the same time, even if she obtained the requisite capital.

¹⁴We shall later briefly discuss the implications if subsidy is small, e.g. if c' = c.

¹⁵However, this is not a serious restriction since if this assumption is relaxed, the only change would be that we would have an additional sub-case to consider; none of our current results would be ruled out.

implications for the borrowers' investment decisions. Thus if a borrower takes a single loan from a MFI, then the concerned MFI can ensure that the borrower invests productively, and thus recover its money. In case a borrower takes two loans, of 1 unit each, from two different MFIs, she can however invest one unit in the productive project, but consume the other unit of capital. She can do this by showing the same productive project to both the MFIs she borrows from. In that case the MFIs may not be able to recover their capital. It is this moral hazard problem that lies at the heart of the present paper.

Each MFI lends exactly one unit of capital to a borrower who approaches it. The transactional costs of borrowing are not observable, so that the MFIs can only charge a uniform interest from all borrowers who approach them. Let r_i denote the uniform gross interest rate being charged by the *i*-th MFI. Without loss of generality, let $F \ge r_i \ge c$, for all *i*.

All MFIs maximize their utility subject to a break-even constraint. As discussed in the introduction, we are interested in analyzing MFIs that are motivated, so that the utility of the *i*-th MFI is a weighted sum of its profits, denoted by $\pi_i(r_1, \dots, r_n)$, and the aggregate utility of its own borrowers, denoted by $W_i(r_1, \dots, r_n)$. Thus the utility of the *i*-th. MFI can be written as

$$U_i(r_1, \cdots, r_n) = \mu W_i(r_1, \cdots, r_n) + (1 - \mu)\pi_i(r_1, \cdots, r_n),$$
(1)

where $0 \le \mu \le 1$ denotes the motivation level of the MFIs. M_i therefore maximizes (1) subject to the constraint that $\pi_i(r_1, \dots, r_n) \ge 0$.

We consider a scenario where the MFIs simultaneously decide on their gross interest rates. Given the configuration of interest rates, the borrowers then make their borrowing and investment/consumption decisions, with the MFIs giving out a loan of 1 unit of capital to all borrowers that approach them.

While it may be argued that the moral hazard problem could be taken care of if MFIs shared information regarding their client lists, in reality, however, MFIs do not appear to do so. McIntosh et al. (2005) report, for example, that there is very little information sharing among the MFIs. Moreover, in the context of our model, MFIs are unlikely to truthfully report their client lists as they have an incentive to overstate their clientele so that other MFIs avoid these supposed "clients".

We look for subgame perfect Nash equilibria of this game in pure strategies. Let $\overline{U}_i(r_1, \dots, r_n)$ and $\overline{\pi}_i(r_1, \dots, r_n)$ denote the utility and profit respectively of the *i*-th MFI, i.e. M_i , when the interest vector is (r_1, \dots, r_n) and the borrowers are responding optimally to the announced interest rates, i.e. (r_1, \dots, r_n) .

Definition. We say that (r_1, \dots, r_n) constitutes a subgame perfect Nash equilibrium if $\forall i$

- (i) $\overline{\pi}_i(r_1, \cdots, r_n) \ge 0$, and
- (ii) there is no r'_i such that $\overline{U}_i(r_1, \cdots, r'_i, \cdots, r_n) > \overline{U}_i(r_1, \cdots, r_i, \cdots, r_n)$ and $\overline{\pi}_i(r_1, \cdots, r'_i, \cdots, r_n) \ge 0$.

A subgame perfect equilibrium is said to be a *double-dipping equilibrium* (i.e. DDE) if at least some of the borrowers take loans from multiple sources. We can define a *single-dipping equilibrium* (*SDE* for short) along similar lines.

Proposition 1. A symmetric pure strategy equilibrium exists whenever MFI competition is not too severe, i.e. n is not too large. Further, there can be multiple equilibria when the project is reasonably profitable, and the MFIs are neither too motivated, nor too profit-oriented.

The proof of this proposition follows from Propositions 2, 4 and 6 later on. However, when MFI competition is very intense we find that no pure strategy equilibrium exists. As we shall later argue, in this case all borrowers will have an incentive to double-dip irrespective of the interest rates, so that MFIs will necessarily make losses. Thus Proposition 1 implies that an equilibrium (in pure strategies) exists whenever the MFI competition is not so strong that feasibility is destroyed.

3 Equilibria with Single-dipping

We begin by examining single-dipping equilibria, thus providing a benchmark for the subsequent analysis. Further, this also allows us to examine, later on, the possibility of multiple equilibria, as well as a regime switch from single-dipping to double-dipping equilibria. We find that such single-dipping equilibria exist whenever the projects are relatively productive, and the MFIs are not too profit-oriented. Further we derive some comparative statics properties of such equilibria.

The argument proceeds in two stages. We begin by solving for the equilibrium rate of interest in a symmetric SDE under the assumption that the MFIs make non-negative profits, and that there is no double-dipping in equilibrium. This follows, as usual, from the utility maximizing conditions for the MFIs. The complete solution is then obtained by incorporating these two criteria into the analysis.

Consider a candidate symmetric single-dipping equilibrium where every borrower takes a single loan, and all firms charge the same interest rate, say r. Under single-dipping, recall that the MFIs can ensure that the productive project is undertaken, so that there is no default. Thus the utility of a borrower who takes a single loan from an MFI located at a distance x from her is

$$F - r - tx. (2)$$

In an effort to pin down r, we proceed by examining if one of the MFIs, say M_1 , has an incentive to deviate to a different interest factor, say r'. We first solve for the demand for loans facing the deviant MFI. Such a deviation will affect the borrowing decisions of the borrowers located on both sides of M_1 , i.e. those in between M_1 and M_n , as well as M_1 and M_2 . As usual, solving for the demand facing M_1 involves identifying the borrower who is indifferent between borrowing from M_1 and M_2 . Let us consider the borrower who is located at a distance of d from M_1 and is indifferent between borrowing from M_1 and M_2 (see Figure 1). Using (2) we find that

$$d = \frac{r - r'}{2t} + \frac{1}{2n}.$$
 (3)

Thus M_1 's utility

$$\overline{U}_1(r', r, \cdots, r) = 2\mu \left[\left\{ \frac{r-r'}{2t} + \frac{1}{2n} \right\} (F-r') - t \int_0^d x dx \right] + 2(1-\mu) \left[\frac{r-r'}{2t} + \frac{1}{2n} \right] (r'-c).$$
(4)

As usual the unconstrained solution, ignoring feasibility and the possibility of double-dipping, follows from setting r' = r in the first order condition. Denoting the solution by r^* , we find that the first order condition yields a unique solution with

$$r^* = \frac{(1-\mu)c - \mu F - \frac{(3\mu-2)t}{2n}}{1-2\mu}.$$
(5)

For r^* to qualify as the equilibrium gross interest rate, recall however that it must be the case that (a) none of the borrowers have an incentive to double-dip, and (b) the MFIs break even.

First consider the incentive to double-dip. Given that money is fungible, a borrower who takes a loan from two MFIs can spend on both the productive project, as well as consumption. She can then show the productive project to both the MFIs, claiming that she has taken only a single loan from that particular MFI. Given that $r \ge c \ge F/2$, the MFIs cannot of course both be repaid out of the project income. We assume that in that case the two MFIs will share the project return symmetrically, obtaining F/2 each. Clearly, the borrower's utility in this case is:

$$u - t/n. (6)$$

This is because in this case the whole of the return F from the productive project is taken away by the MFIs, so that the borrower is only left with her consumption utility net of transaction costs. Further, the total transaction costs of borrowing from two lenders is constant at t/n and independent of the borrower's location.

To rule out double dipping, the utility from doing so must be less than the utility of a borrower who takes a single loan from an MFI located at a distance x from her, i.e. $F - r^* - tx$.

From (2), it is enough to consider a borrower located at a distance of $\frac{1}{2n}$ from both M_1 and M_2 since such a borrower has the greatest incentive for double-dipping. (Other borrowers would be closer to one MFI than to another, and hence be more tempted to borrow just from the closest one). Given that the utility of such a borrower in case she does not double-dip is $\frac{(1-\mu)(F-c)+(5\mu-3)t/2n}{1-2\mu}$, there is no double-dipping provided

$$\frac{(1-\mu)(F-c) + (5\mu - 3)t/2n}{1-2\mu} \ge u - t/n,\tag{7}$$

which simplifies to

$$\mu \ge \hat{\mu} = \frac{u - (F - c - t/2n)}{2u - (F - c - t/2n)} < \frac{1}{2}.$$
(8)

Intuitively, if the MFIs are very motivated, so that μ is large, then r^* would be small. This is because a higher interest rate reduces borrower welfare, which is unappealing to a motivated MFI. A low interest however makes double-dipping unattractive for the borrowers, hence the requirement that $\mu \geq \hat{\mu}$.

We next turn to the break-even constraint. We find that there is some μ' , $0 < \mu' < 1/2$, such that whenever $\mu < \mu'$, the MFIs obtain a positive profit in case they all charge r^* . The intuition again follows from the fact that, for μ small, r^* is large, so that MFIs make a positive profit charging r^* . Otherwise, for $\mu \ge \mu'$, they all charge exactly c, and break even.

Moreover, we can show that an SDE exists if and only if the project is relatively productive, i.e. F > u + c - t/2n. This is because for F small, not only is the return from the project low, but moreover, r^* is large, so that taking a single loan is not very attractive to the borrowers. Formally, an SDE exists if and only if $\mu' > \hat{\mu}$ (so that the range where MFIs earn positive profits is non-empty), which simplifies to F > u + c - t/2n.

Summarizing the preceding discussion we obtain Proposition 2 (the detailed proof can be found in the Appendix). The parameter zone for which an SDE exists is graphically shown in Figure 3.

Proposition 2. A symmetric equilibrium with single-dipping exists if and only if the project is productive enough, i.e. F > c + u - t/2n, and the MFIs are not too profit-oriented, i.e. $\mu \ge \hat{\mu}$. Under these conditions we find that:

- (i) This equilibrium is unique in the class of symmetric SDE.
- (ii) Whenever the MFIs are neither too motivated, nor too profit-oriented, i.e. $\hat{\mu} \leq \mu < \mu'$, then the equilibrium involves all the MFIs charging an interest factor of $r^* = \frac{(1-\mu)c-\mu F-\frac{(3\mu-2)t}{2n}}{1-2\mu}$, and earning positive profits. If the MFIs are extremely motivated, i.e. $\mu \geq \mu'$, then the equilibrium involves all MFIs charging c and just breaking even.

Proposition 2 demonstrates that for an SDE to exist it is necessary that F be large, i.e. F > u + c - t/2n and μ be not too small. The intuition follows from the utility function of a borrower who takes a single loan. Her net utility depends on the gross return from the productive project minus the interest factor and the transportation cost. F large not only has a direct positive effect on her utility, but also an indirect one one via the interest rate, which is lower for higher values of F. This ensures that double-dipping, wherein her utility comes from consumption alone and is not affected by the interest rate, is not that attractive. Finally, a relatively large μ ensures that the interest rate is not too large, again making single-dipping relatively attractive for the borrowers.

3.1 Comparative Statics

We then examine the effects of changes in MFI competition level, as well as MFI motivation, on the interest rate and borrower welfare under an SDE. **Proposition 3.** Let F > u + c - t/2n and $\mu \ge \hat{\mu}$, so that a symmetric single-dipping equilibrium exists. Further let $\mu < \mu'$, so that the equilibrium interest is r^* . Then:

- (i) An increase in MFI competition leads to a decrease in the interest factor. An increase in MFI motivation leads to a decrease in interest rates, as well as increases borrower welfare.
- (ii) For μ small, the equilibrium interest rate r^* is decreasing in F.

The intuition for Proposition 3(i) is quite straightforward. With an increase in the number of MFIs, an increase in competition forces a lowering of interest, which is welfare enhancing. The effect on welfare is ambiguous though. This is because while there is a reduction in borrowers' transactions costs, which would have a positive implications for most borrowers, some borrowers may be adversely affected if the new loan mix is not to their liking. Similarly, as the MFIs become more motivated, charging a higher interest rate becomes less appealing to the MFIs, as this will lead to a lowering of borrower welfare. Thus the equilibrium interest rate is lower, leading to greater utility for the borrowers.

Proposition 3(ii) can be traced back to the utility function of the MFIs, i.e. (4). From (4) we see that the marginal utility of r' is decreasing in F, so that an increase in F implies that the MFIs have an incentive to decrease their own rate of interest.¹⁶ Further note that this result is only true for motivated MFIs, and not if $\mu = 0$.

4 Equilibria with Double-dipping

We next turn to analyzing equilibria with double-dipping. We show that an equilibrium with double-dipping exists whenever either the project is not too profitable, or it is profitable and the MFIs are not too motivated. Moreover, such an equilibrium exhibits some interesting properties.

As in the case of single-dipping equilibria, we proceed by first solving for the equilibrium interest rate under the assumption that the MFIs make a non-negative profit, and that double-dipping does happen in equilibrium. We next examine what are the implications once these considerations are allowed for.

Consider a candidate symmetric double-dipping equilibria where every MFI charges the same interest factor, say r, and at least some borrowers take two loans, one each from the two MFIs located closest to them. As earlier, we then examine if one of the MFIs, say M_1 , has an incentive to deviate to a different interest factor, say r'.

Consider borrowers located in between M_1 and M_2 . The utility of a double-dipping borrower is given by (6), i.e. u - t/n. Next recall that in case a borrower takes a single loan from a MFI

$$\frac{\partial^2 \overline{U_1}}{\partial r' \partial F} < 0.$$

 $^{^{16}\}mathrm{This}$ follows as

located at a distance x_i from her, her utility is $F - r - tx_i$. Consequently in an equilibrium with double-dipping, it is intuitive that borrowers who are close to M_1 (respectively M_2) will take a single loan from M_1 (respectively M_2), whereas borrowers who are at an intermediate distance from both the MFIs will indulge in double-dipping. In terms of the product variety interpretation, the borrowers who double dip are those whose loan requirements do not correspond too closely with the loan varieties offered by the MFIs whose products are "closest" to their loan requirements.

The total demand for loans facing M_1 consists of two elements, that from those who single-dip, and that from double-dippers. We then identify two borrowers, A and B, located in between M_1 and M_2 , and at distances a and b respectively from M_1 (see Figure 2). Let A be indifferent between borrowing from M_1 alone, and borrowing from both M_1 and M_2 . Similarly, let B be indifferent between borrowing from M_2 alone, and both the MFIs. It is clear that the total demand for loans for M_1 is 2a from single dipping borrowers, and that from double-dipping borrowers is 2(b-a).

Equating the payoffs from single-dipping and double-dipping (using (2) and (8)), it is straightforward to see that

$$a = \frac{F - u - r'}{t} + \frac{1}{n},$$
 (9)

and,
$$b = \frac{u - F + r}{t}$$
. (10)

Thus, the 'number' of borrowers in between any 2 MFIs who are double-dipping is given by

$$b - a = \frac{2u - 2F + r + r'}{t} - \frac{1}{n}.$$
(11)

Consequently the profit of M_1 , the deviating MFI, is

$$\pi_1(r',r) = 2[ar' + (b-a)F/2 - bc], \tag{12}$$

and the aggregate utility of its clientele is given by

$$W_1(r',r) = 2[a(F-r') - t\int_0^a xdx] + 2(b-a)(u-t/n),$$
(13)

where the term in square brackets denote the aggregate utility of those borrowers who take a single loan from M_1 , and the second term represents the aggregate utility of those borrowers who double-dip. Substituting these expressions into (1), we have

$$U_1(r',r) = 2\mu[a(F-r') - t\int_0^a xdx + (b-a)(u-t/n)] + 2(1-\mu)[ar' + (b-a)F/2 - bc].$$
 (14)

Consequently, M_1 maximizes its utility $U_1(r', r)$ subject to the break even condition

$$\pi_1(r',r) = 2[ar' + (b-a)F/2 - bc] \ge 0.$$
(15)

We observe that the first order condition for an equilibrium only depends on r'. Denoting the solution by r^{**} , we find that

$$r^{**} = \frac{(2\mu - 1)(u - t/n) + (3 - 5\mu)F/2}{2 - 3\mu}.$$
(16)

We then incorporate the non-negative profit-constraint into the analysis. Using (9)-(11), we find that all MFIs charging r^{**} yields a non-negative profit if $\mu \leq \underline{\mu}$ (where $\underline{\mu} < 1/2$), but not otherwise. As in the case of single-dipping equilibrium, the intuition is that as the MFIs become more motivated, charging a higher interest becomes less and less appealing, as this decreases borrower welfare.

We then examine if the equilibrium indeed involves double-dipping. We first focus on relatively profit-oriented MFIs. We find that whenever the MFIs are not very motivated, i.e. μ is small, there will be double-dipping with all MFIs charging r^{**} . This is because if μ is small, then r^{**} is going to be high, making double-dipping more attractive. We find that this result obtains either when (a) the project is not very productive, i.e. F < u + c - t/2n, and $\mu \leq \mu$, or (b) the project is relatively productive, i.e. F > u + c - t/2n, and $\mu \leq \mu$.

Consider case (a). Project productivity, i.e. F, being small, has a negative effect on the utility of a single-dipping borrower. While F being small also tends to make r^{**} smaller, thus mitigating the direct effect of F being small to some extent, it is the direct effect of a change in F that dominates. In case (b), F being large of course makes double-dipping less attractive, thus in this case the MFIs have to be more profit-oriented for a DDE to be sustainable (this is captured by the fact that $\tilde{\mu} < \mu$).

On the other hand, if the MFIs are relatively motivated, i.e. $\mu > \underline{\mu}$, then we find that for F small, i.e. F < u + c - t/2n, the equilibrium involves all MFIs charging \underline{r} such that they just break even.¹⁷ With MFIs being very motivated they would prefer to charge low interest so that borrower welfare is high. Thus in equilibrium they charge the lowest possible interest that is consistent with feasibility.

We need one more notation before we can present the main result for this section. Let \tilde{n} be the highest possible n such that MFIs remain viable at that level of competition (that is, they make non-negative profits). We can show that $\tilde{n} < \frac{t(u+c-F)}{2(u+c-F)^2-(u-c)^2}$ (this is proved in the appendix. The parameter zone for which a DDE exists is graphically shown in Figure 3).

Proposition 4. Suppose that the number of MFIs is not so large that MFIs necessarily make losses, i.e. $n \leq \tilde{n}$. A symmetric equilibrium with double-dipping exists whenever either (a) the project is not too profitable, i.e. F < u + c - t/2n, or (b) the project is profitable, i.e. F > u + c - t/2n, and the MFIs are not too motivated, i.e. $\mu \leq \tilde{\mu} = \frac{u - F/2}{u - F/2 + t/2n}$. In case either of these conditions hold then:

¹⁷The formal argument leading to this paragraph is provided in Observations 6-8 in the Appendix.

- (i) This equilibrium is unique in the class of DDE.
- (ii) Suppose the project is not too profitable, i.e. F < u + c t/2n. In case the MFIs are not too motivated, i.e. $\mu < \underline{\mu}$, then all MFIs charge $r^{**}(\mu) = \frac{(2\mu-1)(u-t/n)+(3-5\mu)F/2}{2-3\mu}$, when they earn positive profits.¹⁸ Whereas if the MFIs are very motivated, i.e. $\mu \ge \underline{\mu}$, then they charge \underline{r} , when they just break even.
- (iii) Suppose the project is highly profitable, i.e. F > u + c t/2n. If the MFIs are highly profitoriented, with $\mu \leq \tilde{\mu} = \frac{u - F/2}{u - F/2 + t/2n}$, then a DDE exists with all MFIs charging $r^{**}(\mu)$ and earning strictly positive profits.

Proof. Given Observations 5-8 (in the appendix), for existence it is sufficient to show that there will be full market coverage. Note that the utility of a borrower who takes a single loan decreases the farther she is from the concerned MFI. Moreover, the lowest utility enjoyed by such a borrower equals u - t/n, which also equals the utility of all those borrowers who double-dip. Given that this is positive, there is full market coverage.

We then observe that the first order condition does not depend on the interest rate being charged by the other MFIs. Consequently, all firms face the same optimization problem. Thus the equilibrium is unique and symmetric.

The intuition has to do with the fact that a borrower's utility from double-dipping depends on her consumption utility minus the transportation costs. This is attractive as long as the utility from taking a single loan, which is positively related to F, is not too large. Thus for F small, doubledipping would tend to be relatively attractive. Further, double-dipping can still be relatively attractive for F large, if the MFIs are not too motivated since in this case the interest rate is going to be high, making the option of taking a single loan relatively unattractive.

While the comparative statics properties of this equilibrium will be examined in greater details in Section 5 later on, let us mention some interesting properties of this equilibrium.

First, consider the utility level of the borrowers located in between M_1 and M_2 . For borrowers who take a single loan, note that their utility decreases the farther they are from their lender, say M_1 (see (2)), whereas the utility of borrowers who double-dip is independent of location and constant at u - t/n. Thus, for a borrower located at a distance of x from M_1 , the net difference in utility between single-dipping and double-dipping is decreasing in x. Thus borrowers closest to M_1 take a single loan, with their utility decreasing as x increases. For x large, double-dipping becomes relatively attractive as the transactions costs of taking a single loan become too large, relatively speaking. Consequently, the borrowers who double-dip are actually worse off compared

¹⁸In case competition is very high, but not so high as to make MFIs unviable, very profit-oriented MFIs charge \bar{r} in equilibrium, earning zero profits. We define \bar{r} in the appendix. To reduce the number of cases we focus on the case where competition is not strong enough for this to happen.

to borrowers who do not (see Figure 4). The intuition being that these borrowers double-dip because given that they do not have loan products that suit their needs, single-dipping is not very attractive and they are forced to double-dip.

Second, given Propositions 2 and 4, we can now prove Proposition 1. From Proposition 2 an SDE exists if and only if the project is productive enough, i.e. F > c + u - t/2n, and the MFIs are not too profit-oriented, i.e. $\mu \ge \hat{\mu}$. Next consider Proposition 4. Given that $n \le \tilde{n}$, existence of a DDE is assured whenever either (a) the project is not too profitable, i.e. F < u + c - t/2n, or (b) the project is profitable, i.e. F > u + c - t/2n, and the MFIs are not too motivated, i.e. $\mu \le \tilde{\mu} = \frac{u - F/2}{u - F/2 + t/2n}$. Combining the two, we obtain the first part of Proposition 1. The second part of the proposition also follows from Propositions 2 and 4 (as well as Proposition 6 (to follow)).

Third, in case the MFIs are very motivated, i.e. $\mu > \underline{\mu}$, the interest rate - which is set at the break-even interest rate \underline{r} - may be decreasing in F at relatively high levels of \underline{r} (and increasing at low levels). Intuitively, an increase in project productivity increases the number of single-dipping borrowers (by making investment and borrowing from a single source more attractive). On one hand, this implies that the mass of single-dippers can be kept constant through a corresponding rise in the interest rate. On the other hand, a higher mass of single-dippers means that the MFIs can break even by charging a lower interest rate than before. The second factor dominates at high levels of \underline{r} , since at high rates of interest the marginal utility gain from a further increase in interest is small.

Finally, note that the equilibrium interest r^{**} does not depend on the MFI's cost of capital, i.e. c. This is because c enters an individual MFI's objective function only via its impact on aggregate costs, which in turn depends on the aggregate number of borrowers who take loans from this MFI, i.e. 2b. The result now follows as 2b only depends on the interest rate of the neighboring MFIs, but not on the MFI's own interest rate. As we later argue in the concluding section, this result has some policy implications.

4.1 Increase in Motivation

We now consider the effects of an increase in the motivation parameter, i.e. μ , on default. A priori the effect is unclear. On the one hand, it may be argued that more motivated MFIs will charge a lower interest rate, thus lowering default. On the other hand, however, it may be argued that more motivated MFIs will be more tolerant of default, and thus increased motivation may lead to increased default. This argument would be in line with Roy and Roy Chowdhury (2009).

Our analysis suggests that an increase in the motivation parameter necessarily reduces default. The reason is somewhat deeper than what is usually argued though. In a double-dipping equilibrium the double-dippers actually obtain a utility lower than those who do not double-dip. Thus the MFIs, being motivated, in fact have an incentive to reduce double-dipping. The result then follows because the way to do that is to reduce the rate of interest thus reducing the incentive to double-dip. **Proposition 5.** Let there be a double-dipping equilibrium. If $\mu < \underline{\mu}$, then for a small increase in the motivation of the MFIs there is a decrease in the rate of interest, as well as the extent of default. Further, there is an improvement in borrower welfare.

This is interesting given that in the Indian context some commentators have been concerned about mission-drift, i.e. the MFIs becoming more profit oriented, which can happen either because of the incumbent MFIs losing motivation, or due to the entry of new, more profit-oriented MFIs. The Malegam Committee Report (page 33) states "it has been suggested that the entry of private equity in the microfinance sector has resulted in a demand for higher profits by MFIs with consequent high interest rates and the emergence of some of the areas of concern which have been discussed earlier." Thus Proposition 5 does seem to suggest that, in case of mission drift, such an increase in interest rates, and consequently, default may take place.

4.2 Multiple Equilibria

Given Propositions 2 and 4, we can show that multiple equilibria exist (for some parameter values). This is not only of theoretical importance, but has implications for the effect of increased competition. We shall later argue that this allows for the possibility of regime switch from an SDE to a DDE as a result of an increase in MFI competition.

Proposition 6. Let the productive project be relatively productive so that F > u + c - t/2n, and the MFIs be neither too motivated, nor too profit-oriented, i.e. $\hat{\mu} \le \mu \le \tilde{\mu}$. Then there are multiple equilibria, one SDE, and one DDE. Further, for any given set of parameter values, the interest rate under the DDE exceeds that under the SDE.

Consider the parameter values for which multiplicity may obtain. Given that μ is not too large, r^{**} is going to be large, so that single-dipping is not that attractive for borrowers. Hence a DDE exists. Whereas given that F is large and μ is not too small, r^* is going to be small, so that single-dipping is quite attractive, and an SDE exists.

Intuitively, the fact that the interest rate under a DDE exceeds that under an SDE can be traced to the fact that under a double-dipping equilibrium the MFIs suffer losses on some borrowers. Thus they must charge a relatively high rate of interest so as to ensure that the profit component of their utility is not too low. In a DDE, at least the borrower at a distance of 1/2n from M_1 must have an incentive to double dip (otherwise, there will be no double dipping). Hence this borrower must get more out of double dipping than single dipping, i.e. we must have $u - t/n > F - r^{**} - t/2n$ or $r^{**} > F - u + t/2n$. Now consider the SDE. In an SDE, no one double dips, hence even the borrower at a distance 1/2n from M_1 (whose incentive to double dip is strongest) must obtain more from single-dipping than double-dipping. This implies that $F - r^* - t/2n > u - t/n$, or $r^* < F - u + t/2n < r^{**}$. Example. As an example, consider F=20, c=11, u=12, t=36. Then for n < 6, F > u+c-t/2n. Now we can show that both an SDE and a DDE exist for n=5. In this case we have $\hat{\mu}=0.3548$ and $\tilde{\mu}=0.3571$, so that multiple equilibria obtains for $\mu \in [0.3548, 0.3571]$. Interest rate in the SDE falls from 11.6 at $\mu = \hat{\mu}$, to 11.452 at $\mu = \tilde{\mu}$. As expected, interest rates in the SDE fall with motivation, though note that positive profits are earned over the entire zone. Interest rates in the DDE over this zone fall from 11.614 for $\mu = \hat{\mu}$, to 11.6 at $\mu = \tilde{\mu}$ (again, corresponding to a positive profit). We find that multiple equilibria are more likely to exist when n is not too low (subject to still being in the zone such that F > u + c - t/2n).

5 MFI competition: Default, interest rates and borrower welfare

We then turn to analyzing the effect of an increase in MFI competition. As discussed in the introduction, this is an issue that has become extremely important in recent years and, consequently, much debated in the literature.

We first consider the effect of increased MFI competition on a double-dipping equilibrium, abstracting, for the moment, from the issue of regime switch. We find some interesting results. First, we show that contrary to popular wisdom, default increases with competition. This is true both of aggregate default, as well as of default per MFI. Consequently, an increase in MFI competition necessarily leads to an increase in inefficiency. Second, we find that the effect on the interest rate can go either way. Somewhat paradoxically, we find that an increase in MFI competition leads to an increase in equilibrium interest rates if the MFIs are highly motivated, whereas if the MFIs are relatively profit-oriented, then an increase in their number induces a drop in interest rates. Finally, the effect on borrower welfare is also not straightforward. While all borrowers gain from a decline in interest rates, the effect of an increase in interest rates can affect different borrowers differently. While the utility of double-dipping borrowers increases, that of single-dipping borrowers may either increase, or decrease.

Proposition 7. Let the hypotheses of Proposition 4 hold, so that an equilibrium with double dipping exists. Consider the effect of increased MFI competition on equilibria with double-dipping:

- (i) There is an increase in aggregate default, as well as the number of defaulters per MFI. Consequently, inefficiency increases.
- (ii) Suppose that either (a) the project is not too profitable, i.e. F < u + c t/2n and the MFIs are not too motivated, i.e. $\mu \leq \underline{\mu}$, or (b) the project is profitable, i.e. F > u + c t/2n, and the MFIs are not too motivated, i.e. $\mu \leq \overline{\mu}$. Then an increase in the number of MFIs reduces interest rates and increases aggregate borrower welfare.
- (iii) In case the project is not too profitable, i.e. F < u + c t/2n and the MFIs are relatively motivated, i.e. $\mu > \mu$, an increase in the number of MFIs leads to an increase in interest

rates. While the aggregate utility of double-dipping borrowers increases, that of single-dipping borrowers may either increase, or decrease.

In the Indian context, it is interesting that the recent Malegam committee report argues that it is of the utmost import "to reduce interest rates charged by MFIs or improve the service provided to borrowers....Ultimately, this can only be done through greater competition both within the MFIs and without from other agencies operating in the microfinance sector." (page 32, Malegam Committee Report, 2011). As Proposition 7 suggests however, an increase in competition is not an unmixed blessing as it necessarily reduces efficiency, and may also adversely affect the borrowers' utility.

Proposition 7(i) is intuitive. For example, consider the borrower who is located at the mid-point between M_1 and M_2 , and, for ease of exposition, suppose that she continues to be at the mid-point even after there is an increase in the number of MFIs from, say, n to n'. With an increase in the number of MFIs, double-dipping becomes more attractive compared to taking a single loan. This follows since while the transactions cost under single-dipping falls from t/2n to t/2n', that under double-dipping falls at a faster rate, from t/n to t/n'. Ceteris paribus, this increases default. While in some cases there may a countervailing effect in the form of a decrease in interest, it is the direct effect which dominates.

Proposition 7(ii) deals with relatively profit-oriented MFIs. From Proposition 7(i), an increase in MFI competition increases default, so that the MFIs reduce their interest rates in a bid to decrease default. This, along with the fact that there is a decline in aggregate transaction costs, imply that there is an increase in aggregate borrower welfare.

Proposition 7(iii) deals with relatively motivated MFIs. Interestingly, in this case an increase in MFI competition may lead to an *increase* in the rate of interest, with adverse welfare implications for at least some borrowers. Recall that in this case the MFIs just break even. When n increases, double dipping becomes relatively more attractive, resulting in more losses and therefore requiring a higher interest rate to break even. This however does not affect the double-dipping borrowers whose utility increases because of the transaction cost effect, while for the single-dippers, the increase in the interest rate and the reduction in transactions costs have opposite effects on utility.

Note that as in Hoff and Stiglitz (1997), the present paper shows that an increase in lender competition may push up interest rates. Unlike Hoff and Stiglitz (1997) however, in this paper this effect is a function of MFI motivation; if the MFIs are profit-oriented, this result will not obtain and increased competition pushes interest rates down. Moreover, unlike in Van Tassel (2002), in the present model, (a) the interest rate does not necessarily go down with increased competition, and (b) if it does go down, it does not necessarily result in less default.

5.1 MFI competition and regime switch

We then examine if an increase in MFI competition can cause a regime switch. We shall say that a change in parameter values causes a *regime switch* from an SDE to a DDE provided initially the equilibrium involved an SDE, whereas after the parametric shift there is a unique equilibrium which is a DDE. A regime switch from a DDE to an SDE can be defined symmetrically.

We show that a regime switch from an SDE to a DDE may happen if the project is neither too productive, nor too unproductive. Moreover, in that case interest rates can rise, and consequently, borrower welfare can fall.

Proposition 8. Let there be an increase in MFI competition, so that the number of MFIs increases from n to n'.

- (i) Suppose that the project is neither too productive, nor too unproductive, in the sense that u + c t/2n < F < u + c t/2n'. Then an increase in MFI competition can cause a regime switch from an SDE to a DDE. In this case there can be an increase in interest rates, with consequent decline in aggregate welfare.
- (ii) Suppose the project is very productive in the sense that F > u + c t/2n'. Then an increase in MFI competition can never cause a regime switch either from an SDE to a DDE, or from a DDE to an SDE.
- (iii) Suppose the project is very productive in the sense that F > u + c t/2n'. Then an increase in MFI competition increases the size of the motivation levels over which multiple equilibria obtain, i.e $\tilde{\mu} - \hat{\mu}$.

Proposition 8(i) follows since, as argued earlier, an increase in MFI competition makes doubledipping more attractive vis-a-vis taking a single loan. Why does this happen for intermediate values of F? This is because for F large, the equilibrium interest rate is going to be low under a candidate SDE, so that an SDE necessarily exists. Interest rates may increase as a result of the regime switch.

Example. Consider F = 50, c = 26, u = 30 and t=96. For n = 7, we have F > u + c - t/2n. Further, $\hat{\mu} = 0.3$; MFIs with this level of motivation charge an SDE interest rate of 26.857. Now let n increase to 8 at which point there is a regime switch to a DDE. Keeping motivation constant at 0.3, the interest rate in this DDE - with greater competition - has increased to 27.54.

Interestingly, both Propositions 7 and 8(i) show that an increase in MFI competition can lead to an increase in equilibrium interest rates. However, while in Proposition 7 the result is driven by the fact that the MFIs are breaking even in equilibrium, in Proposition 8(ii) it is driven by the possibility of a regime switch. Interestingly though, both these effects can be traced to the fact that an increase in MFI competition makes double-dipping relatively attractive. Propositions 8(iii) follows from the fact that with an increase in n, $\hat{\mu}$ falls, while $\tilde{\mu}$ increases. Recall that an increase in n leads to a fall in r^* , the interest rate charged in an SDE by MFIs that are not too motivated. This factor makes single-dipping more attractive. It also reduces the distance that a borrower who borrows from only one source has to travel (reduces the transaction costs associated with single dipping). These factors then combine to reduce $\hat{\mu}$, so that an SDE becomes feasible at a relatively small level of motivation. At the same time, the rise in n increases the tendency to default by reducing the distance a double-dipper has to travel (or alternatively, by reducing the total transaction cost associated with double dipping). Hence a DDE becomes likely even for relatively motivated MFIs (an increase in $\tilde{\mu}$).

Proposition 8(ii) then follows from 8(iii), since 8(iii) indicates that, subject to the fact that the project is very productive, an increase in competition increases the interval of motivation over which multiple equilibria obtain.

6 Conclusion

We conclude with a brief discussion of some policy issues. One main insight is that the effect of policy changes may be nuanced because of the indirect effect of any such change on the level of MFI competition.

6.1 Providing subsidized loans to MFIs

Policy-makers in India have argued in favor of a reduction in the MFIs' costs of lending, recommending the provision of subsidized loans to MFIs to this end (see, Malegam Committee Report, 2011). In our framework, such subsidized loans to MFIs translate into a reduction in c. Interestingly, in case the DDE involves a positive profit for the MFIs, such a fall in c does not affect the interest rate, and hence default and borrower welfare. The only effect is an increase in MFI profits. It is interesting that, even with motivated MFIs, the benefits arising out of the provision of subsidized credit need not be passed on to the borrowers. Of course, in case the MFIs are very highly motivated, and the DDE involves the MFIs just breaking even, then the provision of subsidized credit (leading to a fall in c) does lead to a fall in the equilibrium interest rate, which improves borrower welfare. However, in case such a decrease in c attracts entry by more MFIs, then the implications, as we have already argued, may be complex.¹⁹

¹⁹In contrast, if all subsidies on MFI loans were removed, so that c = c' > u, our results would change in the following way; when projects are relatively unproductive, a DDE would exist only for relatively profit-oriented MFIs, which would earn positive profits (but not for very highly motivated MFIs). Other results would remain the same.

6.2 A cap on interest charged by the MFIs

In response to increasing borrower defaults (notably in some Indian states like the Andhra Pradesh), some Indian policy-makers are advocating a cap on the interest rates that MFIs are allowed to charge (Malegam Committee Report, 2011).²⁰ Their rationale for advocating such a cap is that the poor may be unable to repay unless the interest rate is kept low. On the other hand, many commentators disagree with this measure, fearing that such a cap may be too low to enable MFIs to break even.²¹ What would a cap on interest rates mean in the context of our model?

We focus on DDE. Suppose that the interest cap, say \hat{r} , is lower than the existing interest rate. In case the MFIs break even if they all charge \hat{r} , then it is easy to check that all MFIs charging \hat{r} constitutes a DDE. In this case an interest cap unambiguously reduces the interest rate as well as default, and consequently increases borrower welfare.

Things however are different in case the MFIs make losses at the interest cap. If we expand the model by allowing for exit, then it is natural to conjecture that in equilibrium there will be exit, and moreover, the equilibrium interest rate will involve all remaining firms charging \hat{r} . The implications for borrower welfare are now unclear, because while a lower interest rate would tend to increase welfare, welfare would tend to fall as there is a reduction in product variety.

In conclusion, we have constructed a tractable model of competition between motivated MFIs where some borrowers may double dip and default in equilibrium, and analyzed the effect of competition on interest rates, default and borrower welfare. We obtain several interesting results. We find that while an increase in competition increases product variety, at the same time it increases the incentive to double dip, and hence increases default. Moreover, while an increase in MFI competition leads to lower interest rates if the MFIs are relatively profit-oriented, competition can actually raise interest rates for highly motivated MFIs. Further, for projects of intermediate productivity, competition may induce a regime switch from a no-default equilibrium to one with double dipping, possibly with an accompanying rise in interest rates and fall in borrower welfare. Our model also shows that a no-default equilibrium is easier to sustain when borrowers have access to high productivity projects, all else equal; besides directly boosting the attractiveness of productive investment relative to consumption, this also lowers interest rates, reducing incentives to default.

Acknowledgements: The second author is grateful for the PPRU grant 870-G, as well as visitor-ships to the Singapore Management University and the National University of Singapore that made this collaborative effort possible.

 $^{^{20}\}mathrm{The}$ Committee advocates an interest cap of 24% on individual loans.

²¹See, for example, http://www.indianexpress.com/news/help-microfinance-dont-kill-it/716105/0

7 Appendix

Proof of Proposition 2. The proof of Proposition 2 follows from a series of observations, 1-4. We first state these observations, before providing the formal proofs later on. We begin by examining the incentive for double-dipping.

Observation 1. There exists $\hat{\mu}$, where $0 < \hat{\mu} < 1/2$, such that whenever $\mu \ge \hat{\mu}$ and all MFIs charge r^* , then the borrowers have no incentive to double-dip. Further, in this case there is full market coverage.

We then show that for an SDE to exist, it is necessary that the project be productive, i.e. F > u + c - t/2n.

Observation 2. A necessary condition for an SDE to exist is that u < F - c + t/2n.

We then check if r^* exceeds c, which is necessary for the MFIs to break even. Straightforward calculations yield

Observation 3. There exists $\mu' > 0$, such that $r^* \ge c$ if and only if $\mu \le \mu'$. Further, given u < F - c + t/2n, $\hat{\mu} < \mu'$.

Thus for any μ in $[\hat{\mu}, \mu']$, all MFIs charging r^* constitute an SDE.

Observation 4. For u < F - c + t/2n and $\mu > \mu'$, there exists an SDE where all MFIs charge c and just break even.

We next turn to proving these observations.

Proof of Observation 1. Note that from assumption A1, u > F - c - t/2n, ²² so that the no deviation condition does not hold for $\mu = 0$. Thus an SDE cannot exist in case the MFIs are pure profit maximizers. Then, there exists $\hat{\mu} > 0$, such that the no deviation condition holds if and only if $\mu \ge \hat{\mu}$. We can check that the expression for $\hat{\mu}$ is

$$\hat{\mu} = \frac{u - (F - c - t/2n)}{2u - (F - c - t/2n)} < \frac{1}{2}.$$
(17)

Finally note that if the no-deviation condition holds, then this implies that the borrowers have an utility of at least u - t/n > 0. Given that u - t/n > 0 (from A1), there is full market coverage.

Proof of Observation 2. Suppose we have u > F - c + t/2n. Rearranging, u - t/n > F - c - t/2n. Now if the interest rate charged were c, this inequality implies that at least the borrower at a

²²This follows since from A1, we have u > F/2. So we can write u > F - F/2 > F - c > F - c - t/2n, where the second inequality follows as c > F/2.

distance of 1/2n from both neighboring MFIs would prefer to double dip. However, note that to avoid losses, MFIs in an SDE must charge an interest rate of at least c. If the inequality holds for r = c it also holds when c is replaced by higher r. Hence, for all profitable interest rates, a nonzero mass of borrowers will double dip. Thus, for an SDE to exist, it is necessary that u < F - c + t/2n.

Proof of Observation 3. We find that there exists a threshold μ' , such that $r^* \ge c$ only for $\mu \le \mu'$. We observe that

$$\mu' = \frac{t/n}{F - c + 3t/2n}.$$
(18)

One can show that given u < F - c + t/2n, $\mu' > \hat{\mu}$.

Proof of Observation 4. Step 1. First consider highly motivated MFIs, with $\mu > 1/2$. Now note that for an individual MFI, setting r' = r in the first order condition, we obtain

$$t\frac{\partial U_i}{\partial r'} = -\mu F + (1-\mu)c - (3\mu - 2)\frac{t}{2n} + (2\mu - 1)r'.$$
(19)

Now note that given $\mu > 1/2$, we have $2\mu - 1 > 0$, so that the second derivative of utility with respect to r' is positive. Therefore, the first order condition would minimize rather than maximize utility. Moreover, recall that for a single-dipping equilibrium to exist, a borrower at a distance of 1/2n from M_1 must get more utility out of single dipping, i.e. F - r' - t/2n, than out of double dipping, i.e. u - t/n. This imposes a ceiling on r'. We must have

$$r' \le F - u + t/2n. \tag{20}$$

From this ceiling, we may check that $t\frac{\partial U_i}{\partial r'} < 0$ for all feasible r'. Hence, MFIs can maximize their utility by setting the lowest interest rate consistent with non-negative profits, ie, r = r' = c. Moreover, no equilibrium where these MFIs set r = r' > c exists; given $t\frac{\partial U_i}{\partial r'} < 0$ for all feasible r', an individual MFI would deviate by charging a lower interest rate. Moreover, as long as r' > c, such a deviation would not violate the profit constraint.

Step 2. As shown in the text, for $\mu' < \mu < 1/2$, $r^* < c$. We now show that whenever $\mu \in (\mu', 1]$, when all other MFIs are charging r = c, an individual MFI will not deviate by charging a different r'. Evaluating $t \frac{\partial U_i}{\partial r'}$ at r' = r = c, we get

$$t\frac{\partial U_i}{\partial r'} = -\mu F + \mu c - (3\mu - 2)\frac{t}{2n}.$$
(21)

Now note that the RHS of this expression is decreasing in μ , as its derivative with respect to μ is -(F-c) - 3t/2n < 0 given c < F. Also, note from (21) that the RHS is equal to 0 at $\mu = \mu'$. Therefore, for $\mu \in (\mu', 1]$, we have $t \frac{\partial U_i}{\partial r'} < 0$ when this derivative is evaluated at r' = r = c. If all other MFIs are charging r = c, an individual MFI never wants to charge a higher interest rate. It may want to charge a lower interest rate; however, that would violate the non-negative profit constraint and hence such a deviation would be infeasible.

Step 3. No symmetric equilibrium is possible for $\mu \in (\mu', 1/2]$ where all MFIs charge r' = r > c. Suppose all MFIs were charging r' = r > c. Then for an individual MFI,

 $t\frac{\partial U_i}{\partial r'} = -\mu F + (1-\mu)c - (3\mu-2)t/2n - (1-2\mu)r' < -\mu F + (1-\mu)c - (3\mu-2)t/2n - (1-2\mu)c,$ or

$$t\frac{\partial U_i}{\partial r'} < -\mu F + \mu c - (3\mu - 2)\frac{t}{2n} < 0$$

$$\tag{22}$$

as shown in Step 2. Therefore, an individual MFI has an incentive to deviate by lowering its interest rate. As r' > c, such a deviation does not violate the profit constraint. We have already shown in Step 1 that charging r' = r > c is also not an equilibrium for $\mu > 1/2$.

Step 4. The remaining condition needed for an SDE to exist for $\mu \in (\mu', 1]$ at which the MFIs symmetrically charge c and earn zero profits, is that even the farthest borrowers should not double dip. This is equivalent to F - c - t/2n > u - t/n or F - c + t/2n > u. Thus subject to this condition, the part of the proof which deals with relatively motivated MFIs is complete.

Step 5. Consider relatively profit-oriented MFIs, with $\mu \leq \mu'$. As argued in the text, these MFIs maximize their utility by symmetrically charging r^* . Moreover, they earn positive profits by doing so. However, all borrowers will refrain from double dipping if and only if $\mu \geq \hat{\mu}$. Note that given F/2 < u, we have F - c - t/2n < u which implies that $\hat{\mu} > 0$. Moreover, it is evident from Observations 2 and 3 that $\hat{\mu} < \mu'$ whenever an SDE exists. Hence the interval $[\hat{\mu}, \mu']$ is non-empty and involves all MFIs symmetrically charging r^* and earning positive profits. Moreover, subject to (7), the SDE automatically involves full market coverage.

Proof of Proposition 3. Consider F - c + t/2n > u and $\mu \in [\widehat{\mu}, \mu']$ so that the MFIs are in an SDE and charging r^* , where r^* is given by (5). Differentiating r^* with respect to n,

$$\frac{dr^*}{dn} = \frac{t(3\mu - 2)}{2n^2(1 - 2\mu)} < 0, \tag{23}$$

as $\mu < \mu' < \frac{1}{2} < \frac{2}{3}$. Differentiating r^* with respect to μ ,

$$\frac{dr^*}{d\mu} = \frac{-(F - c - t/2n)}{(1 - 2\mu^2)} < 0, \tag{24}$$

as F > c + t/2n from A1. Thus a small increase in competition, or motivation, reduces interest rates. As the utility of a borrower located at a distance $x \leq \frac{1}{2n}$ from M_1 in this SDE is given by $F - r^* - tx$, and as F, t and x are unchanged, the fall in r^* following a small rise in motivation or competition therefore improves borrower welfare. The proof of part (ii) is in the text.

Derivation of \tilde{n} and Proof of Proposition 4. That MFIs become unviable at large n can be seen intuitively from the following. If n is larger than $\frac{t}{u+c-F}$, we have F - c > u - t/n. But this implies that the utility a double-dipper gets, u - t/n, exceeds the maximum utility of even a single-dipping

borrower located at a distance of zero from M_1 (as such a borrower would incur no transport cost, but would need to pay at least an interest rate of c). In this situation, every one would double dip, so that MFIs would incur losses. Thus while \tilde{n} is necessarily less than this limit, we now derive a tighter bound that \tilde{n} must satisfy.

We first examine when the non-negative profit constraint is satisfied. Observe that the non-negative profit constraint when all MFIs symmetrically charge r, reduces to

$$r^2 - Yr + Z \le 0, (25)$$

where Y = 2F - c - u + t/n > 0 and Z = -(F - c)u + F(F - c + t/2n).²³

Let \underline{r} and \overline{r} be the two roots of (25), with \underline{r} being the minimal r that satisfies (25) with equality. And moreover, let μ satisfy²⁴

$$\underline{r} = r^{**}(\mu),\tag{26}$$

where it is easy to check that $\underline{\mu} < 1/2$ (this is proved in Observation 5 below). MFIs make nonnegative profits as long as (25) is satisfied. We will prove below that if the interest rate that MFIs optimally set (according to the first-order conditions) lies in between \overline{r} and \underline{r} , they already make positive profits. For MFIs for whom this is not the case, we will show that the interest rate they end up charging corresponds to one of the two roots of (25). Hence, the condition that MFIs be viable is tantamount to the requirement that these roots be well-defined. Now this is equivalent to the requirement that $Y^2 - 4Z \ge 0$. Substituting in for Y and Z and rearranging, we find that this can be written as

$$(u-c)^2 > \frac{-t^2}{n^2} + \frac{2t(u+c-F)}{n}.$$
(27)

Given that $n < \frac{t}{u+c-F}$ the RHS of (27) is increasing in n. Therefore (27) is likely to hold when n is not too large. Define \tilde{n} as the largest n for which (27) holds as an equality. Using $n < \frac{t}{u+c-F}$ and manipulating (27), we find that \tilde{n} must satisfy $\tilde{n} < \frac{t(u+c-F)}{2(u+c-F)^2-(u-c)^2}$.

We then argue, that the break-even constraint is going to be satisfied at r^{**} whenever the MFIs are not too motivated.

While the formal proof follows later, Figure 5 summarizes the basic argument. Note that $r^2 - Yr + Z$ is convex in r, with it being negatively sloped at r = 0. Thus there is an interval, $[\underline{r}, \overline{r}]$ over which it is negative. Given that r^{**} is decreasing in μ and that $r^{**}(\underline{\mu}) = \underline{r}, r^{**} \geq \underline{r}$ for all $\mu \leq \underline{\mu}$. Given A2, and as long as n is not too large, so that $(u-c)^2 - (c-F/2)^2 > \frac{-t^2}{n^2} + \frac{2t(u+c-F)}{n}$, we necessarily have $r^{**}(0) < \overline{r}$. Consequently the upper limit implied by the non-negative profit constraint never binds. If n is larger than the limit implied by the inequality above (call it \hat{n}) but smaller than \tilde{n} , we have an additional sub-case where very profit-oriented MFIs charge \overline{r} in

²³Note that showing that Y > 0 as Y = F + F - c - (u - t/n) and it is easy to show that the term in curly brackets in itself is positive given the restrictions on \tilde{n} .

²⁴It is clear that $\underline{r} = \frac{Y - \sqrt{Y^2 - 4Z}}{2}$. We shall later argue that both \underline{r} and μ are well defined.

equilibrium, earning zero profits. To reduce the number of cases under study, we assume that competition is sufficiently restricted that this case does not arise.

Observation 5. Let $\mu \leq \underline{\mu}$ and let $n < \hat{n}$. Then in the symmetric outcome where all MFIs charge r^{**} , all MFIs have non-negative profits.

We then examine if the equilibrium indeed involves double-dipping. From (11) we see that b - a depends positively on the interest rate. Therefore, if b - a is positive at \underline{r} , then it is also positive for $r^{**} \ge \underline{r}$. Substituting $\underline{r} = r = r'$ in (11), the condition for positive b - a boils down to $u > c + \sqrt{Y^2 - 4Z}$, which simplifies to

$$u > F - c + t/2n. \tag{28}$$

We thus have

Observation 6. Let $\mu \leq \underline{\mu}$ and u + c - t/2n > F. In case all MFIs charge r^{**} , then some borrowers double-dip.

Combining the Observations 5 and 6, it is easy to see that provided competition is not too strong, a double-dipping equilibrium exists whenever the MFIs are not too motivated, i.e. $\mu \leq \underline{\mu}$ and the project is not too profitable, i.e. u > F - c + t/2n.

We then consider the case where the MFIs are very motivated, i.e. $\mu > \underline{\mu}$. Recall that for $\mu = \underline{\mu}$, the MFIs just break-even at \underline{r} . Consider any higher μ , and suppose that all MFIs apart from M_i are charging \underline{r} . In that case one can show that while M_i would like to charge a lower interest factor, doing so leads to a negative profit. Thus charging \underline{r} maximizes its utility subject to the break-even constraint. Summarizing this discussion we have

Observation 7. Let $\mu > \underline{\mu}$, $n < \tilde{n}$ and that all MFIs apart from M_i are charging \underline{r} . Then, for all $r \geq \underline{r}$, the utility of M_i is decreasing in r.

We finally show that if the project is relatively profitable, in the sense that u < F - c + t/2n, then a DDE exists whenever the MFIs are not too motivated.

Observation 8. Suppose $F > u + c - \frac{t}{2n}$ and $n < \tilde{n}$. Then an equilibrium where some borrowers double dip exists if MFIs are relatively profit-oriented, i.e. for $\mu \in [0, \tilde{\mu}]$, where $\tilde{\mu} = \frac{u - F/2}{u - F/2 + t/2n} < \underline{\mu}$.

We then provide the proofs of Observations 5-8.

Proof of Observation 5. Step 1. Substituting for a, b and b - a (equations 9-11) into the zero-profit constraint, we find the latter can be expressed as a condition on a quadratic:

$$Q(r) = r^2 - Yr + Z < 0,$$

where Y = 2F - c - u + t/n > 0 and $Z = -\{F - c\}u + F(F - c + t/2n)$. Observe that Y > 0, so that Q(r) is decreasing at r = 0, and convex. Consequently, Q(r) < 0 holds for intermediate values of $r, \underline{r} \leq r \leq \overline{r}$.

Step 2. Now it can be checked that $\frac{dr^{**}}{d\mu} = \frac{u-t/n-F/2}{(2-3\mu)^2}$. The denominator is positive, and note that the numerator is negative given u - t/n < F - c < F/2 where the last inequality follows from c > F/2. Therefore, we have $\frac{dr^{**}}{d\mu} < 0$.

Step 3. It can be checked that there is a threshold value of motivation $\underline{\mu}$ at which the lower limit \underline{r} imposed by the zero-profit constraint becomes binding. Moreover, $\underline{\mu} < 1/2$. To see this, note that first, we must have $\underline{r} > c$. Since some double dipping occurs, MFIs have to accept losses of c - F/2 on a subset of borrowers, to counterbalance which the interest which they earn on non-defaulting borrowers has to strictly exceed their cost. Now note that $r^{**}(1/2) = F/2 < c$ so that losses are made. Given $\frac{dr^{**}}{d\mu} < 0$, we therefore infer that there exists a $\underline{\mu} < 1/2$ at which $r^{**}(\underline{\mu})$ has just fallen to \underline{r} . Moreover, $\underline{\mu}$ is strictly positive as it can be checked that $r^{**}(0) > \underline{r}$. Hence there is a non-empty range $\mu \in [0, \mu]$.

Step 4: Finally A2 combined with $n < \hat{n}$ is sufficient to show that MFIs charging $r^{**}(0)$ make strictly positive profits; hence we must have $r^{**}(0) < \bar{r}$, so that the upper limit of the zero-profit constraint never binds; pure profit-maximizers always earn a positive profit.

Proof of Observation 6. Unless a positive mass of borrowers are double-dipping, we cannot have a double-dipping equilibrium. From Observation 1, for $\mu \leq \underline{\mu}$, we have $r^{**} \geq \underline{r}$. From (11), b - ais increasing in the interest rate charged. Hence if it is positive at $r = r' = \underline{r}$ it is also positive for $r^{**} > \underline{r}$. Substituting in the expression for \underline{r} in (11), we find that the mass of defaulters evaluated at \underline{r} is $b - a = \frac{u - c - \sqrt{Y^2 - 4Z}}{t}$. Noting that the denominator of this fraction is always positive, the condition for positive b - a boils down to

$$u > c + \sqrt{Y^2 - 4Z}$$

Substituting in the values of Y and Z, and simplifying, this is equivalent to F - c + t/2n < u. Note that the condition does not depend on μ .

Proof of Observation 7. Consider relatively motivated MFIs with $\mu \ge \underline{\mu}$. If all other competing MFIs set their interest rate at \underline{r} , will an individual MFI deviate by setting a higher or lower interest rate? We split our analysis into two sub-cases.

Case 1: $2/3 > \mu$.

First, note that for any MFI,

$$t\frac{\partial U_i}{\partial r'} = [2\mu - 1](u - t/n) + (3 - 5\mu)F/2 - (2 - 3\mu)r'.$$

Thus $\frac{\partial U_i}{\partial r'} > 0$ for $r' < r^{**}$ and $\frac{\partial U_i}{\partial r'} < 0$ for $r' > r^{**}$. Now recall that as $\underline{r} = r^{**}(\underline{\mu})$ and $\frac{dr^{**}}{d\mu} < 0$, we have $r^{**} < \underline{r}$ for μ in this range. Thus the utility of the MFIs are decreasing in r' at and beyond \underline{r} .

Now, check what happens to an individual MFI's incentives if $r' = r = \underline{r}$. In this range, $t\frac{\partial U_i}{\partial r'} < 0$ so an individual MFI will never increase its interest rate beyond \underline{r} . While it would like to decrease its rate of interest, it cannot do so without violating the profit constraint. Hence no deviation is possible if all MFIs charge $r' = r = \underline{r}$. Consider an alternative scenario where $r' = r > \underline{r}$ so that MFIs are earning positive profits. At any interest rate greater than \underline{r} , utility is necessarily decreasing in r'. An individual MFI can then increase its utility by deviating to a lower interest rate than r. As $r > \underline{r}$ this would not violate the profit constraint. Hence, there is no symmetric DDE in this range where MFIs earn positive profits, but there is one where they just break even.

Case 2. $\mu > 2/3$.

From examining the expression for $t\frac{\partial U_i}{\partial r'}$, we find that for $\mu > 2/3$, $\frac{\partial U_i}{\partial r'} < 0$ for all feasible r', recalling that for non-negative a, we must have $r' \leq F - u + t/n$. The rest of the argument mimics the earlier case.

Proof of Observation 8. Note that F > u + c - t/2n implies, through rearrangement of terms, that $u < c + \sqrt{Y^2 - 4Z}$, where recall that Y = 2F - c - u + t/n > 0 and $Z = -\{F - c\}u + F(F - c + t/2n)$. Consequently, it is impossible to have b-a > 0 when the MFIs are relatively motivated (with $\mu \ge \underline{\mu}$). Thus it is clear that when projects are very productive, no DDE exists for $\mu \ge \mu$. Now consider the minimum interest rate above which some borrowers will always default. This is the interest rate at which the inequality $F - r - t/2n \le u - t/n$ holds as an equality (so that the borrower who is equidistant from M_1 and M_2 is just indifferent between single-dipping and double-dipping). This interest rate is therefore F - u + t/2n: for higher interest rates, some borrowers will always double dip and default. Moreover, as this threshold interest rate is clearly greater than r (given that no one defaults at \underline{r}) we may find a critical level of μ (call it $\tilde{\mu}$) such that $r^{**}(\tilde{\mu}) = F - u + t/2n$. Using the formula for $r^{**}(\mu)$, this works out to be $\tilde{\mu} = \frac{u-F/2}{u-F/2+t/2n}$. Given that $r^{**}(\mu)$ is decreasing in μ , we therefore find that $r^{**} \ge F - u + t/2n$ for all $\mu \in [0, \tilde{\mu}]$ so that for MFIs in this range, a positive mass of borrowers is always double dipping. Moreover note that given u > F/2, $\tilde{\mu} > 0$. Moreover, in this parameter range, $\tilde{\mu} < \mu$ as at μ , the interest rate has already dropped to $\underline{r} < F - u + t/2n$. As MFIs in the range $[0, \tilde{\mu}]$ are already setting their interest rates through optimization, and as r^{**} in this range satisfies the profit constraints, we therefore have an equilibrium with some double dipping for MFIs in this range.

Proof of Proposition 5. (i) From (16) recall that MFIs set their interest rate according to r^{**} for $\mu < \mu$. Now differentiation yields

$$\frac{dr^{**}}{d\mu} = \frac{u - t/n - F/2}{(2 - 3\mu)^2} < 0.$$

The negative sign follows since F/2 = F - F/2 > F - c > u - t/n, given F/2 < c. Thus for small μ a rise in motivation causes a drop in the interest rate. Note that this proof - and the proof of the subsequent parts of this proposition- applies equally to MFIs in a DDE in the zone where

F > u + c - t/2n. In this case MFIs have $\mu < \tilde{\mu} < \mu < 1/2$ and always charge r^{**} earning positive profits.

(ii) From (11), the range of default, b - a, is decreasing in interest rates.

(iii) Let $\mu < \underline{\mu}$, so that the MFIs set $r = r^{**}$. Consider borrowers located in between M_1 and M_2 . As μ increases, there is a fall in r^{**} . Thus the number of borrowers who take a loan from M_1 alone increases, as a increases. Those who did so previously still continue to do so, and there is a rise in their utility. This follows as the utility of such a borrower is denoted by $F - r^{**} - tx$ which is decreasing in r^{**} . The borrowers who switch from double-dipping to single-dipping also experience an increase in their utility, as their utility rises strictly above u - t/n. The utility of those who double-dip in both cases remains unaffected.

Proof of Proposition 6. From Observation 8, when $F - c + \frac{t}{2n} > u$, a DDE exists if MFIs are relatively profit-oriented, ie, for $\mu \in [0, \tilde{\mu}]$. From Proposition 2, when $F - c + \frac{t}{2n} > u$, an SDE exists when MFIs are relatively motivated, with $\mu \ge \hat{\mu}$. Combining these two results, we see that multiple equilibria can exist when projects are relatively productive, i.e. when $F - c + \frac{t}{2n} > u$. The second part of Proposition 6 (which deals with interest rates) is proved in the text.

Proof of Proposition $\gamma(i)$.

Effect on default. Consider F < u + c - t/2n and MFIs with $\mu < \mu$. These MFIs set interest rates according to r^{**} . From (12), we can substitute the solution for r^{**} into (6) to derive an expression for b - a as a function of n:

$$b - a = \frac{2[(1 - \mu)(u - F/2) - \mu t/2n]}{t(2 - 3\mu)}.$$
(29)

Differentiating with respect to n,

$$\frac{d(b-a)}{dn} = \frac{\mu}{(2-3\mu)n^2} > 0,$$
(30)

as $\mu < \underline{\mu} < \frac{1}{2} < \frac{2}{3}$.

Therefore, the range of double dippers in between any two MFIs increases. Aggregate default includes n such segments of double dippers. As each individual segment increases with a rise in n, and as the rise in n also increases the number of such segments, aggregate default rises as well.Note that this proof applies equally to relatively profit-oriented MFIs (with $\mu \leq \tilde{\mu}$)in a DDE in the zone where F > u + c - t/2n (of course, no DDE exists for more motivated MFIs in this zone).These MFIs, too, charge r^{**} earning positive profits. To see directly that $\tilde{\mu} < 1/2$ in this zone,note that F > u + c - t/2n is equivalent to F - c > u - t/2n. Now using c > F/2, we have F/2 > F - c > u - t/2n or t/2n > u - F/2. Rearranging, we get $\tilde{\mu} = \frac{u - F/2}{u - F/2 + t/2n} < 1/2$. Hence, the comparative static effects of a rise in n are identical. Now consider relatively motivated MFIs in a DDE in the zone where projects are not too productive, ie F < u + c - t/2n and $\mu < \mu$. When

 $\mu \ge \mu$ and hence when the interest rate is \underline{r} , the expression for b - a is

$$b - a = \frac{u - c - \sqrt{c^2 - 2uc + 2(F - c)t/n + (u - t/n)^2}}{t}$$
(31)

(substituting for Y and Z). Differentiation and simplification yields

$$\frac{d(b-a)}{dn} = \frac{F - c - (u - t/n)}{n^2 \sqrt{Y^2 - 4Z}} > 0.$$

The positive sign follows from the sign of the numerator, which we can show is always positive given $n < \tilde{n}$. Therefore, we find that b - a for highly motivated MFIs increases when n increases. Therefore, an increase in competition for *all* MFIs increases the range of defaulting borrowers in between any two MFIs, and also therefore increases aggregate default.

7(ii).

Effect on the interest factor and borrower welfare for profit-oriented MFIs. First consider the zone where F < u + c - t/2n. Both r^{**} and \underline{r} are functions of n. Hence the critical threshold $\underline{\mu}$ also changes with a change in n. However, it can be shown that it will still be less than 1/2. First consider what happens if the MFIs' motivation parameter is less than the (new) critical threshold, so that they set interest rates according to r^{**} . Differentiation yields

$$\frac{dr^{**}}{dn} = \frac{t(2\mu - 1)}{n^2(2 - 3\mu)} < 0, \tag{32}$$

as $\mu < \underline{\mu} < \frac{1}{2} < \frac{2}{3}$. Therefore, for MFIs with a relatively low degree of motivation, competition reduces interest rates. This proof applies equally to MFIs in a DDE in the zone where F > u + c - t/2n. In this case MFIs have $\mu < \widetilde{\mu} < \underline{\mu} < 1/2$ and always charge r^{**} earning positive profits. Now consider the effect on borrower welfare for relatively profit-oriented MFIs, who set their interest rates according to r^{**} . Now, the welfare of double-dipping borrowers increases to u - t/n' as the total cost of double dipping, t/n', is now smaller. For the single-dipping borrowers while their utility tends to increase both because interest falls and the transactions costs are lower, some borrowers may be worse off as the MFIs may move away to a further location.

7(iii).

Effect on interest factor and borrower welfare for motivated MFIs. We are now dealing with relatively motivated MFIs, with $\mu \geq \underline{\mu}$. A DDE exists for these MFIs only in the zone where F < u + c - t/2n, which is the zone we consider. It remains to check how \underline{r} changes with n. Calculations show that $d\underline{r}/dn$ has the same sign as $2\underline{r} - F$. However, we know that $F/2 < \underline{r}$. Hence, $d\underline{r}/dn > 0$. For more motivated MFIs, an increase in competition raises interest rates. When MFIs are relatively motivated, an increase in competition to n' > n still increases the welfare of those borrowers who were previously double dipping. However, borrowers who continue to single dip may be worse off than before, as their utility falls due to a rise in the interest rate. They may however gain from the MFIs coming closer to them. Borrowers who switch from single-dipping to double-dipping may or may not be better off than before.

Proof of Proposition 8. (i) When projects are at an intermediate level of productivity, so that u + c - t/2n' > F > u + c - t/2n, it is easy to see that a small increase in competition from n to n' will cause a regime switch from a zone where - depending on the motivation level - either SDE, DDE or both may be feasible, to a zone where only DDE is feasible.

(ii) Suppose F > u + c - t/2n', i.e. projects are very productive, so that we do not transit to the zone where only DDE is possible. However, as shown in the proof of Proposition 8(iii), the increase in n widens the zone of motivation levels for which we have multiple equilibria.

(iii) The size of the multiple equilibria zone is given by $\max[\tilde{\mu} - \hat{\mu}, 0]$. Now we have

 $\frac{d\tilde{\mu}}{dn} = \frac{t}{2n^2} \frac{\tilde{\mu}}{u - F/2 + t/2n} > 0$ $\frac{d\hat{\mu}}{dn} = -\frac{t}{2n^2} \frac{u}{[2u - (F - c - t/2n)]^2} < 0$

Hence $\tilde{\mu} - \hat{\mu}$ is unambiguously increasing in *n*, the number of MFIs.

8 References

Aghion, B., Morduch, J. The economics of micro-finance. The MIT Press: Cambridge, Massachusetts, London, England; 2005.

Aldashev, G., Verdier, T., 2010, Goodwill bazaar and giving to development. Journal of Development Economics 91, 48-63.

Besley, T., Ghatak, M., 2005. Competition and incentives with motivated agents. American Economic Review 95, 616 - 636.

Besley, T., Ghatak, M. 2006, Sorting with motivated agents: implications for school competition and teacher incentives. Journal of the European Economic Association 4, 404-414.

Daley-Harris, S., 2005. State of the microcredit summit campaign report 2005. The Microcredit Summit Campaign, Washington DC.

Fernando, N.A, 2006. Understanding and Dealing with High Interest Rates on Microcredit: A Note to Policy Makers in Asia and the Pacific Region. Asian Development Bank, East Asia Department, May 2006.

Ghatak, M., Mueller, H. 2011. Thanks for nothing?: not-for-profits and motivated agents. Journal of Public Economics 95, 94-105.

Hermes, N., Lensink, R., 2007. The empirics of microfinance: what do we know? Economic Journal 117: F1-F10.

Hoff, K., Stiglitz, J.E, 1997. Money-lenders and bankers: price-increasing subsidies in a monopolistically competitive market. Journal of Development Economics 52, 429-462.

Janvry, A. de, McIntosh, C., Sadoulet, E., 2011 (forthcoming). The supply and demand side impacts of credit market information. Journal of Development Economics.

Kahn, C.,. Mookherjee, D. 1995. Market failure with moral hazard and side trading. Journal of Public Economics 58, 159-184.

Kahn, C., Mookherjee, D. 1998. Competition and Incentive with Non-exclusive Contracts. The Rand Journal of Economics 29, 443-465.

Kranton, R., Swamy, A., 1999. The hazards of piecemeal reform: British civil courts and the credit market in colonial India. Journal of Development Economics 58, 1-24..

Malegam, Y.H., 2011. Report of the Sub-Committee of the Central Board of Directors of Reserve Bank of India to Study Issues and Concerns in the MFI Sector. Reserve Bank of India, January 2011.

Marconi, R., Mosley, P., 2005. Bolivia during the global crisis 1998-2004: towards a Omacroeconomics of microfinanceÓ. Sheffield Economic Research Paper Series 2005007.

McIntosh, C., Wydick, B., 2005. Competition and Microfinance. Journal of Development Economics 78, 271-298.

McIntosh, C., de Janvry, A., Sadoulet, E., 2005. How Rising Competition Among Microfinance Lenders Affects Incumbent Village Banks. Economic Journal 115, 987-1004.

Navajas, S., Conning, J., Gonzalez-Vega, C., 2003. Lending Technologies, Competition and Consolidation in the Market for Microfinance in Bolivia. Journal of International Development 15, 747-770.

Parameshwar, D., Aggarwal N., Zanchi, R., Shankar, S.S., 2009. Inverting the Pyramid: Indian Microfinance Coming of Age.3rd edition. Intellecap.

Porteous, D., 2006. Competition and Microcredit Interest Rates. CGAP Focus Note No 33, February 2006.

Roy, J., Roy Chowdhury, P., 2009. Public-private partnerships in microfinance: should NGO involvement be restricted? Journal of Development Economics 90, 200-208.

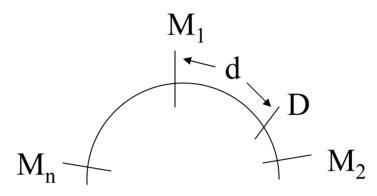
Srinivasan, N., 2009. Microfinance India, State of the Sector report 2009. Sage India.

United Nations Interagency Committee on Integrated Rural Development for Asia and the Pacific. Partners in Rural Poverty Alleviation: NGO Cooperation. United Nations, New York; 1992.

Van Tassel, E., 2002. Signal Jamming in New Credit Markets. Journal of Money, Credit and Banking 34, 469-490.

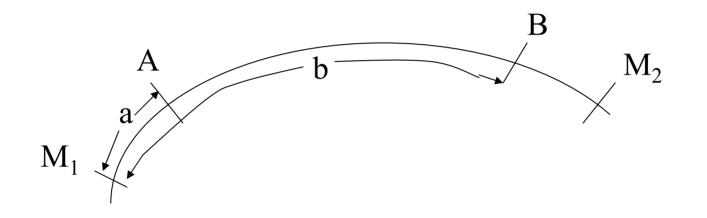
Vogelgesang, U., 2003. Microfinance in Times of Crisis: The Effects of Competition, Rising Indebtedness and Economic Crisis on Repayment Behavior. World Development 31, 2085-2114.

Figure 1: Single-dipping equilibrium



D: The borrower at D is indifferent between not taking a loan, and taking a loan from M_1 .

Figure 2: Double dipping equilibrium



A: The borrower located at A is indifferent between taking a loan from only M_1 and taking loans from both M_1 and M_2 . B: The borrower located at B is indifferent between taking a loan from only M_2 and taking loans from both M_1 and M_2 .

Figure 3: Parameter zones for SDE, DDE and multiple equilibria

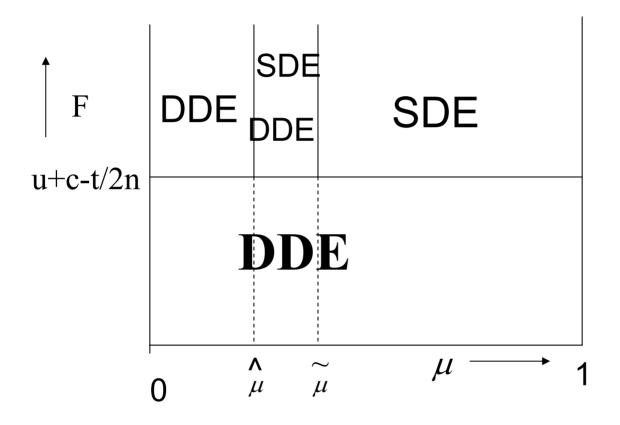


Figure 4: Borrower Payoffs under DDE

